

DDMS (AMS) P. OBUL REDDY PUBLIC SCHOOL GRADE-V HOLIDAY HOMEWORK 2025-26

"To be ready for tomorrow's opportunities, do your homework today.

Learn, refine your skills and focus on your growth."

Dear Children,

It is time to make great memories with family and friends during this Summer Break. There is so much that you can do during your summer breaks. Read as many books as you can, lend a helping hand to your parents, visit grandparents, travel to new destinations, learn and explore new things, take up a new hobby or find time for an old one and of course go out and play games. We believe every day is a chance to learn even when we are on a holiday. We are giving you a variety of activities and assignments which you can do during the noon time. Do the assignments neatly and submit them to your teachers after the vacation. Wishing you all a very enjoyable and fun-packed summer break. **Best Wishes!**

CLASS V	
1	ENGLISH

STALWARTS SCHOOL OF MAGIC

Enroll yourself into the School of Wizards and Witches!

- I. 'Imagination goes wild!' Boost your brain and come up with the best creative answers to get admission into **Stalwarts School of Magic**.
- a. If you are gifted an Invisible Cloak, where would you like to go?
- b. Design a game to be played in the school of magic, name it and write about the rules in brief.
- c. What do you like to change in your city, if you're given a magic wand that can transform things?
- d. Invent a recipe of poly juice potion to make children strong and healthy.
- e. Create a spell to eliminate **evil** from the society.
- * Read the novel, **Harry Potter and the Sorcerer's Stone** before answering the questions.
- II. Maintain 100 pages single ruled notebook for practising handwriting every day. Copy 6 to 8 lines from any book and mention the date to the left of margin. Submit the same on the re-opening day.

RUBRICS: Total 10M Cover page- 2M


Usage of vocabulary and grammar- **3M**Creativity and imagination/description- **3M**Presentation/neatness- **2M**



2 EVS

"The greatness of a community is most accurately measured by the compassionate actions of its members." — Coretta Scott King

 ${f v}{f v}{\bf v}{f v$



A group of people who live, share and work together is known as a community. A community is maintained by members working together for its welfare. A single member cannot carry out all the work. So, its members form various clubs or societies to carry out different activities.

India has a large population, with different kinds of needs. It is difficult for the government to fulfil all of them. Therefore, some responsible, willing, motivated citizens set up some welfare organisations called NGO's, i.e. Non Non-Government Organisations.

ART INTEGRATED ACTIVITY

Imagine you are in your village during the school vacation and you encounter the community facing a challenge like - lack of clean drinking water, limited access to education, no basic amenities in the school, etc.

You have joined hands with an NGO in the community, and how would you work with them and use their resources and expertise to help the community?

Create a comic strip featuring the *Helping Hands Squad!* In the form of a story.

"Alone, we can do so little; together, we can do so much." — Helen Keller

RUBRICS:


i. Creativity - 2 Marksii. Punctuality - 2 Marksiii. Neatness - 2 Marksiv. Content - 4 Marks


 $\overline{}$

MATHEMATICS

 $oldsymbol{v} oldsymbol{v} oldsymbol{v}$

In mathematics, patterns are repeating sequences, arrangements of numbers, shapes, or other elements that follow a specific rule or relationship.





ACTIVITY:

Design your dream dress.

OBJECTIVE:

To create a unique and colourful dress design using patterns for your birthday.

MATERIALS REQUIRED:

- 1. A4 Ivory sheet and A4 white sheet.
- 2. Colour pencils, crayons or poster colours.
- 3. Scissors.
- 4. Glue.

INSTRUCTIONS:

- 1. Cut out a simple dress(frock, shirt, skirt, etc.) shape from the paper.
- 2. Use poster colours or coloured pencils to create a colourful pattern(using shapes, leaf print or vegetable print) on the dress.

 \overline{A}

3. Paste it on an ivory sheet.

LEARNING OUTCOME

Creativity: This activity encourages creativity and self-expression.

Fine motor skills: Cutting and drawing on paper helps develop fine motor skills.

RUBRICS

Creativity - 5M

Neatness - 2M

Punctuality - 1M

Overall presentation - 2M

4 2ND LANGUAGE: TELUGU

నీతి కథలు అనేవి మంచి నీతిని, విలువలను బోధించే కథలు. ఈ కథల ద్వారా మనం జీవితంలో ఎదురయ్యే సమస్యలను ఎలా ఎదుర్కోవాలో నేర్చుకుంటాము. నీతి కథల వలన ప్రతి వ్యక్తిలో సహనం, నమ్మకం, ఆత్మవిశ్వాసం మొదలగు గుణాలను పెంపొందించుకొవచ్చు. అందువలన నీతి కథలు పిల్లలకు మరియు పెద్దలకు కూడా ఉపయోగకరమైనవి.

TOPIC: A4 SHEET / chart paper పైన మీకు నచ్చిన ఏదైనా నీతి కథను చిత్రాలతో రాయండి. (projectకు కవర్ పేజి తప్పనిసరి).

ఉదాహరణ : ఒక చెరువులో రెండు కొంగలు, ఒక తాబేలు ఉండేవి. ఆ సంవత్సరం వర్షాలు పడక పోవడం వల్ల చెరువులోని నీళ్ళు ఎండి పోయాయి.కొంగలు రెండూ ఒక రోజు ఎగురుతుంటే ఒక కొత్త చెరువుని చూసాయి. అందులో నీళ్ళు చాలా ఉన్నాయి. అక్కడ చుట్టూరా పచ్చగా వుంది. చెరువులో బోలెడన్ని కప్పలు, పీతలు, చేపలు, అలా నీళ్ళల్లో వుండే పేరే జీవులు వున్నాయి.......



ఉదాహరణ : RUBRICS: ప్రదర్భన - 2మా

ವಿತ್ರಾಲು - 3ಮ್

విషయ వివరణ - 5మా

మొత్తం - 10మా

LEARNING OUTCOME: ఎల్లప్పుడూ జాగ్రత్తగా ఉండాలి మరియు తెలివి తక్కువగా ఉండకూడదు. అనాలోచితంగా నిర్ణయాలు తీసుకోకూడదు అని తెలుసుకుంటారు.

INRODUCTION:

वर्णमाला हिंदी भाषा का एक महत्वपूर्ण हिस्सा है। यह भाषा को समझने, पढ़ने, लिखने और बोलने में मदद करती है। वर्णमाला के ज्ञान के बिना, हम हिंदी भाषा में प्रभावी ढंग से संवाद नहीं कर सकते.

ग्रीष्मकालीन अवकाश (summer vacation) में आप सभी से आशा की जाती है कि ,

TOPIC:

क – न तक के व्यंजन तथा उनसे संबंधित चित्रों का एक रंग – बिरंगा स्क्रैपबुक (संग्रह पुस्तिका) तैयार कीजिए। इस कार्य को करने केलिए रंगीन A4 पेपर या चार्ट पेपर का प्रयोग करें।

Prepare a colourful scrapbook of consonants (vyanjan) and their pictures from क – न . Use coloured A4 paper or chart paper to do this task.







Refer the link given below as an example to prepare the scrap book. https://youtu.be/ptyhOjQAiDQ?feature=shared

RUBRICS:

Topic	Creativity and Originality	Visual representation	Presentation
3M	3M	2M	2M

LEARNING OBJECTIVES:

- 1. स्क्रैपब्किंग छात्रों में व्यावहारिकता, कलात्मकता , रचनात्मकता आदि को बढ़ावा देती है।
- 2. लेखन कौशल, दृश्य साक्षरता, परियोजना प्रबंधन आदि का विकास होगा।

